



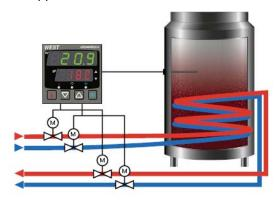
Oenoreg+ Temperature Controller for Wine Production Applications





- Two control outputs for heat and cool water circuits
- Temperature ramp rate setting
- · Single or Two setpoints
- One Process Alarm
- Wine density alarm via remote signal input
- Modbus Comms
- Modular output and option modules
- Available in 1/16 DIN and 1/8 DIN Formats

Based on market proven technology Oenoreg+ is a simple-to-use temperature controller configured specifically for wine applications.



The Oenoreg+ has separate outputs to independently control the Hot and Cold water circuits.

With intuitive user operation, dedicated buttons and clear display the device offers improved efficiency and fewer operator errors.

The units are easy to set up and install, with no costly and time consuming programming needed. This in turn leads to faster maintenance changes to minimise the risk of waste and reduce overall costs.

Specification

Features

Control Types
Output Configuration

Alarm 1 & 2 Types

Human Interface

Input

Thermocouple RTD DC Linear

Impedance Accuracy Sampling On-Off control strategy for Wine fermentation applications

Up to 3 possible, one for control, alarm, 24VDC transmitter power supply or retransmit of process value or setpoint

Temperature high, process low, SP deviation, band, logical OR / AND. Alarms have adjustable hysteresis.

4 button operation, dual 4 digit 10mm & 8mm high (6100+, 8100+) and 13mm & 10mm high (4100+) LED displays, optional choice of colours (Red/Red, Red/Green, Green/Red or Green/Green), plus 5 LED indicators

J, K, C, R, S, T, B, L, N & PtRh20%vsPtRh40%.

3 Wire PT100, 50Ω per lead maximum (balanced)

0 to 20mA, 4 to 20mA, 0 to 50mV, 10 to 50mV, 0 to 5V, 1 to 5V, 0 to 10V, 2 to 10V.

Scaleable -1999 to 9999, with adjustable decimal point

>10M Ω for Thermocouple and mV ranges, 47K Ω for V ranges and 5Ω for mA ranges

±0.1% of input range ±1 LSD (T/C CJC better than 1°C)

4 per second, 14 bit resolution approximately





Sensor Break Detection

<2 seconds (except zero based DC ranges), control O/P's turn off, high alarms activate for T/C and mV ranges, low alarms activate for RTD, mA or V ranges

Outputs & Options

Control & Alarm Relays Control SSR Driver Outputs DC Linear Outputs

Transmitter Power Supply Communications

Remote Signal Input

Contacts SPDT 2 Amp resistive at 240V AC, >500,000 operations

Drive capability >10V DC in 500Ω minimum

0 to 20mA, 4 to 20mA into 500 Ω max, 0 to 10V, 2 to 10V, 0 to 5V into 500 Ω min.

Control outputs have 2% over/under drive applied. Accuracy $\pm 0.25\%$ at 250Ω (degrades linearly to 0.5%

for increasing burden to specified limits)

Output 24VDC (nominal) into 910Ω minimum to power external devices

2 Wire RS485, 1200 to 19200 Baud, Modbus and ASCII protocol (selectable)

0 to 20mA, 4 to 20mA, 0 to 5V, 1 to 5V, 0 to 10V or 2 to 10V. Scaleable -1999 to 9999.

Operating & Environmental

Temperature & RH Power Supply Front Panel Protection Standards

0 to 55°C (-20 to 80°C storage), 20% to 95% RH non-condensing

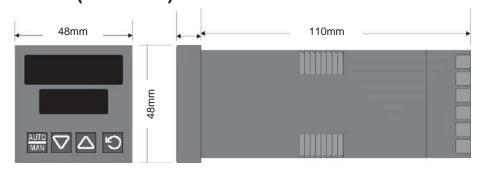
100 to 240V 50/60Hz 7.5VA (optional 20 to 48V AC 7.5VA/22 to 65V DC 5 watts)


IEC IP66 (Behind panel protection is IP20)

CE, UL & ULC recognised

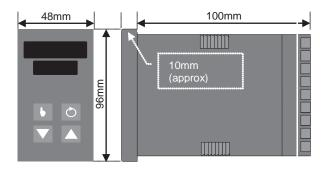
Dimensions

1/16 DIN (48x48mm)





1/8 DIN (96x48mm)







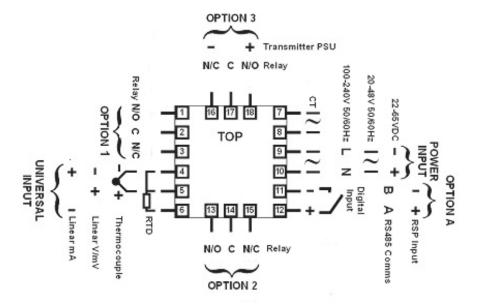




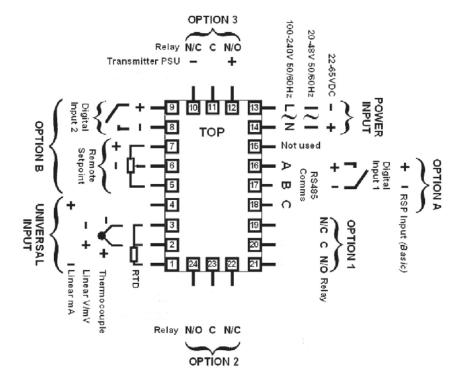


Wiring Connections

1/16 DIN (48x48mm)

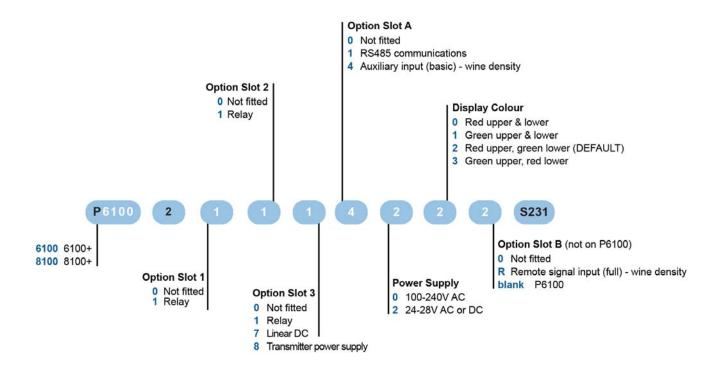


1/8 DIN (96x48mm)





Ordering Code



West Control Solutions - International Sales and Support



Email: Inquiries@West-CS.com

Website: www.West-CS.com



Telephone: +1 800 866 6659

Fax: +1 847 782 5223



Address: 1675 Delany Road Gurnee

> IL 60031 USA

Brochures and datasheets are available for the complete range of West Control Solutions products, contact your local sales office or visit our website at: www.west-cs.com for more information.

 $Specifications \ are \ subject \ to \ change \ without \ notice, \ as \ a \ result \ of \ continual \ development \ and \ improvement, \ E\&OE$



